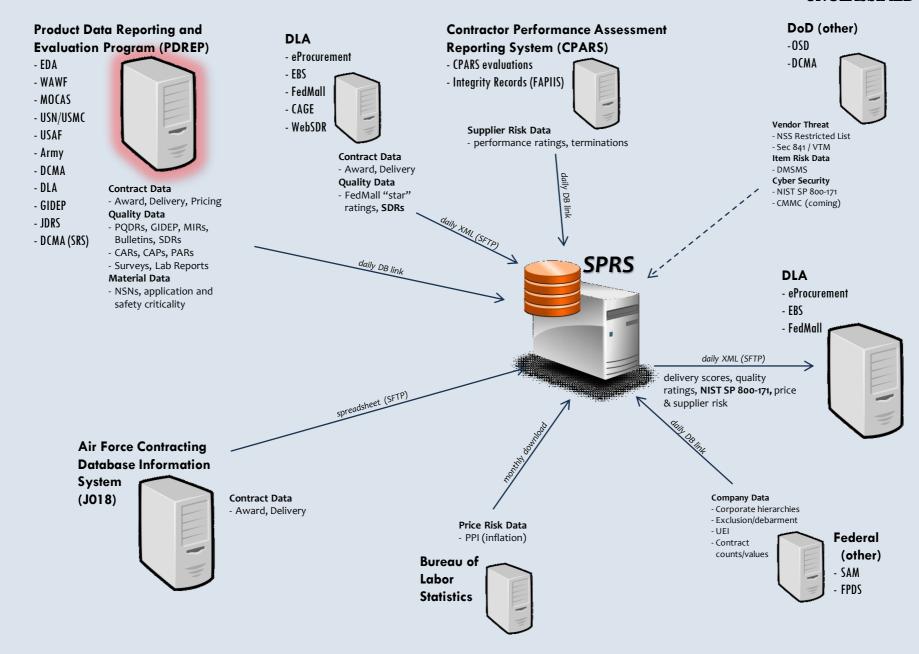


What is SPRS?

Supplier Performance Risk System

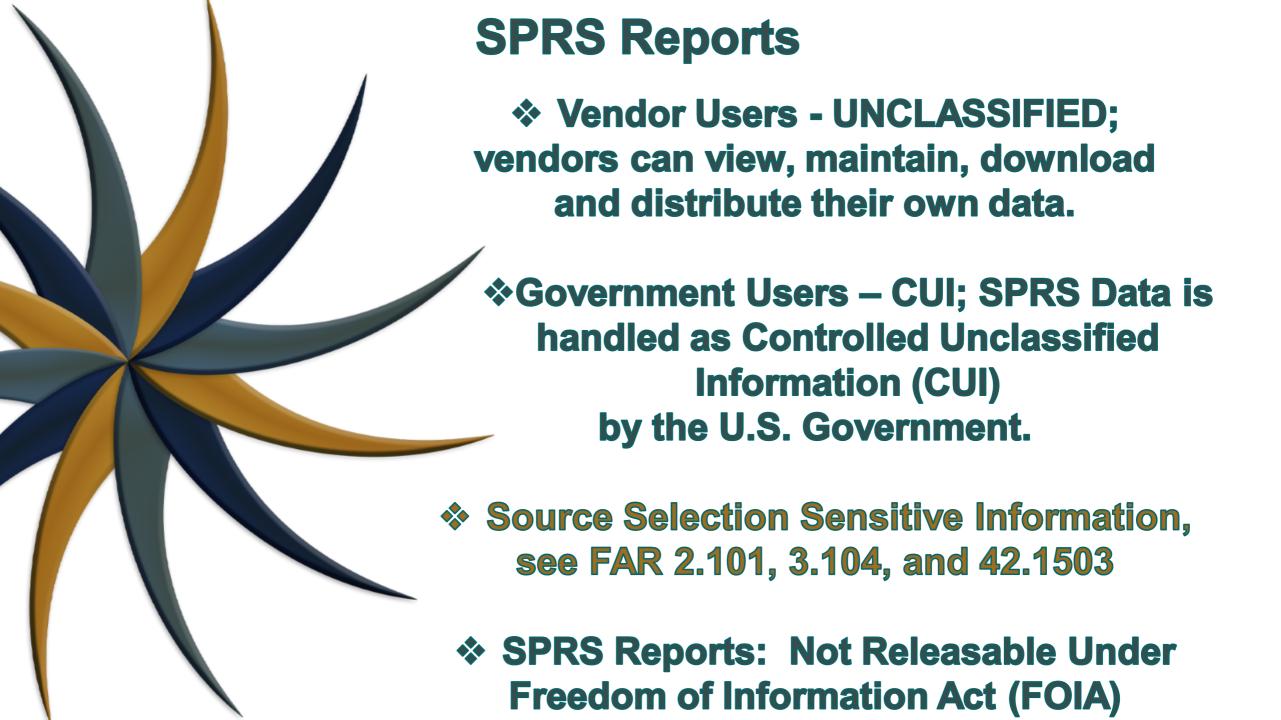
- * "... the authoritative source to retrieve supplier and product PI [performance information] assessments for the DoD [Department of Defense] acquisition community to use in identifying, assessing, and monitoring unclassified performance." (DoDI 5000.79)
- DFARS primary supplier performance information for competitive solicitations valued at or below \$1m.
- Alerts procurement specialists to Federal Supply Classification/Product Service Code (FSC/PSC) specific risks and risk mitigations.
- Provides storage and retrieval for the National Institute of Standards and Technology (NIST) Special Publication (SP) 800-171 assessment results.
- Maintains the National Security Systems (NSS) Restricted List.
- Allows Suppliers/Vendors to view their company information and address potential inaccuracies.

UNCLASSIFIED



----> automated manual

SPRS Data Flow



How does SPRS work?



Collects quality and delivery data to calculate delivery scores and quality classifications.

Price Risk

Identifies whether a proposed price is consistent with historical prices paid for that item and is depicted by high, low or within range.

Item Risk

Flags items identified as high risk by services/agencies. Based on criticality of use and history of counterfeiting or non-conformance.

Supplier Risk

A computer algorithm uses 10 factors of past performance information to calculate the Supplier Risk Score. These factors are individually weighted (based on age and relative importance) and summed to produce a numerical and color score for every company which has either a contract or factor data within the last three years.

SPRS Data Processing



Delivery Scores & Quality Classifications

By CAGE and Commodity (FSC/PSC or NAICS) Updated daily, 14-day review, or Challenge period

Price Risk

Average Price based on unit prices since 2010, adjusted for inflation using Producer Price Index Updated daily

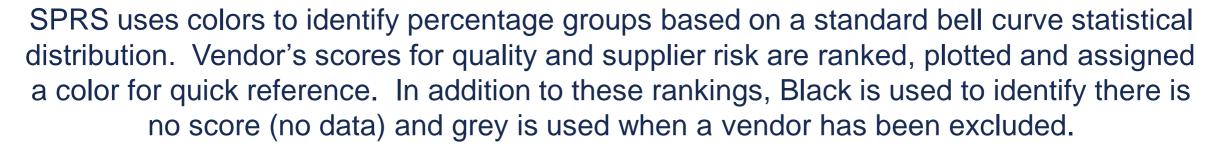
Item Risk

Updated as required by DoD services or agencies

Supplier Risk

Score based on daily weighted sum of supplier performance factors adjusted for number of base contracts

SPRS Color Legend



SUPPLIER COLOR LEGEND					
Blue:	Top 5%				
Purple:	Next 10%				
Green:	Next 70%				
Yellow:	Next 10%				
Red:	Lowest 5%				
Grey:	Excluded				
Black:	No Score				

SPRS User Roles Government

SPRS Acquisition Professional



View and modify account information View All SPRS Reports Provide customer feedback

Vendor

SPRS Contractor/Vendor (Support Role)



View company reports
Process Challenges
Provide customer feedback

SPRS Cyber Vendor User



Add/Edit/View company NIST SP 800-171
assessment results
View CAGE Hierarchy Report
Provide customer feedback

PIEE Access



First time company account creation "Vendors - Getting Started Help": https://piee.eb.mil/xhtml/unauth/web/homepage/vendorGettingStartedHelp.xhtml

Step-by-step SPRS-specific PIEE Access Instructions: https://www.sprs.csd.disa.mil/pdf/SPRS_Access_Instructions.pdf

Note: PIEE is not managed by the SPRS program office.

PIEE Help Desk Phone Number: 866.618.5988

PIEE Help Desk Email:
disa.global.servicedesk.mbx.eb-ticket-requests@mail.mil

SPRS User Role Activation for CAMs

Vendor Only



If you are the only Contractor Account Administrator (CAM), SPRS role activation must be completed by the PIEE.

(PIEE) disa.global.servicedesk.mbx.eb-ticket-requests@mail.mil

SPRS User Role Activation for CAMs

Government Only

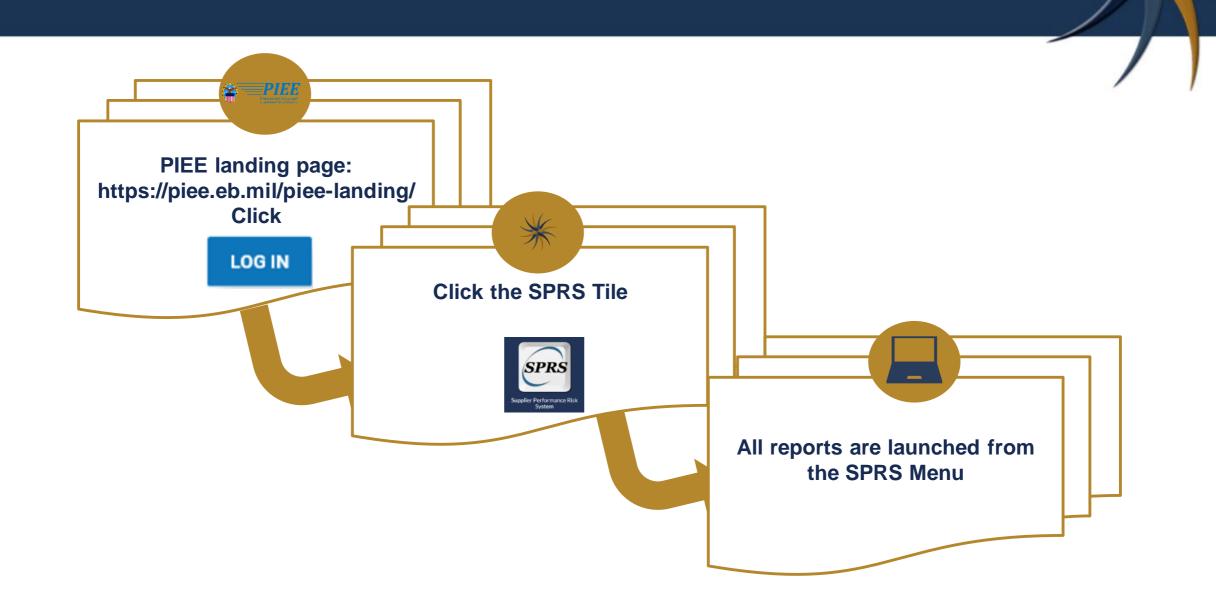


Access for Government Officials must be completed by the Government Account Administrators (GAMs)

Or

If 1102, access is granted automatically.

SPRS Application Access



To preserve detail and integrity screenshots have been edited for size & content



SERVICE
Feedback/Customer Support

SPRS Application Landing Page (Government Users)



SPRS Application Landing Page (Government Users)



≡ Menu

Feedback

SPRS
Supplier Performance Risk System

WELCOME

Welcome: SPRS ACQ USER TRAINING

Organization: NSLCSPRS

Last accessed: 02/13/2023 09:58:09

The Supplier Performance Risk System (SPRS) is the authoritative source to retrieve supplier and product PI [performance information] assessments for the DoD [Department of Defense] acquisition community to use in identifying, assessing, and monitoring unclassified performance. (DoDI 5000.79)

SPRS contains Controlled Unclassified Information (CUI).

Welcome to SPRS

Optimal browsers for best application performance: Google Chrome, Mozilla Firefox or Microsoft Edge.

**INTERNET EXPLORER IS NO LONGER SUPPORTED

SUPPLIER PERFORMANCE RISK SYSTEM (SPRS)
Version: 3.3.7, Build Date: 01/21/2023
Customer Support Phone: (207) 438-1690 or <u>Email Customer Support</u>
Monday, 13th February, 2023


SERVICE
Feedback/Customer Support

SPRS Application Landing Page (Government Users)



Feedback/Customer Support

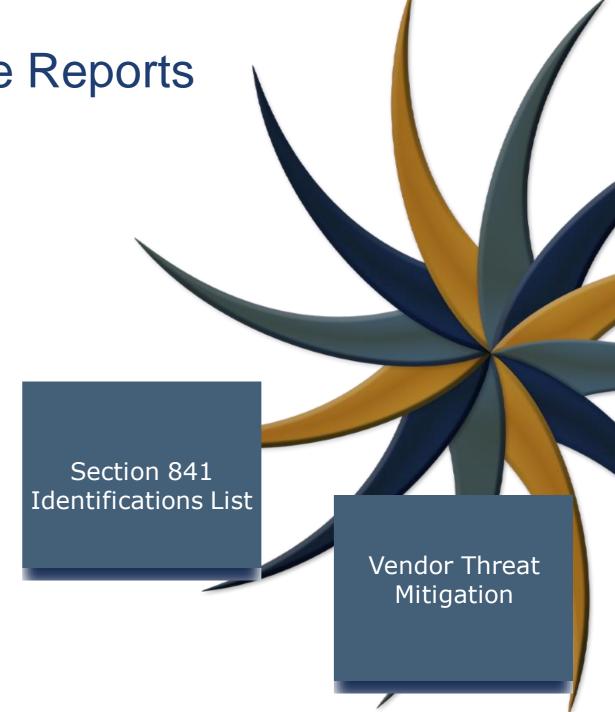
SPRS Application Landing Page (Government Users)



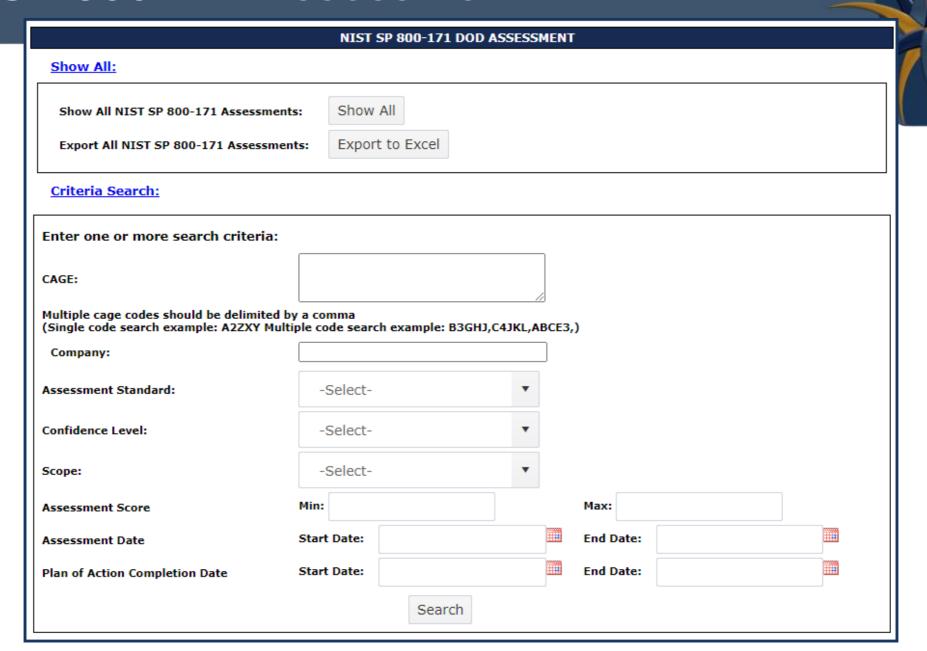
Compliance Reports

NIST SP 800-171 Assessments

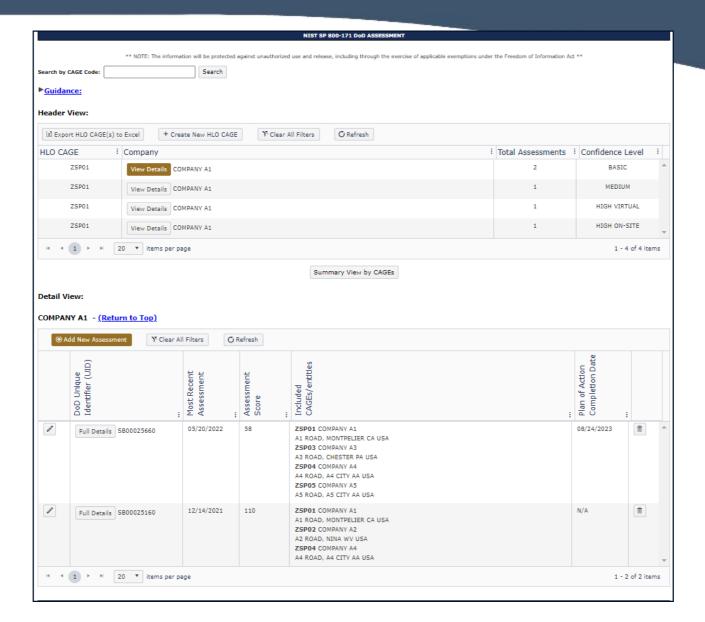
> NSS Restricted List



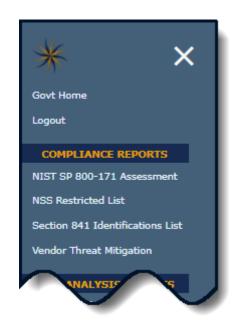
NIST SP 800-171 Assessment



NIST SP 800-171 Assessment Search Results



National Security Systems (NSS) Restricted List



NSS RESTRICTED LIST (§2339a/806)

Print

** NOTE: This information should be safeguarded as CUI (formerly FOUO) against unauthorized use and disclosure consistent with the Trade Secrets act, 18 U.S.C. 1905, until such time as the information is cleared for public release.**

The following class determination actions have been made IAW Title 10, United States Code, 2339a:

Contractor Information				
CAGE:	DUMMY			
Company Name:	Dummy Company			
Address:	1 Dummy Street			
City/State/Zip/Country:	Dummy, DM			
Action Number:	XXX			
UEI:	00000000001			
EIN/TIN:				
DoD Components:	All			
Annual Review Date:	06/30/2020			
Exceptions Contact:	osd.pentagon.dod-cio.mbx.2339a-exception@mail.mil			
Doing Business As (DBA)*	Dummier			
Known Affiliates*	Dummiest			

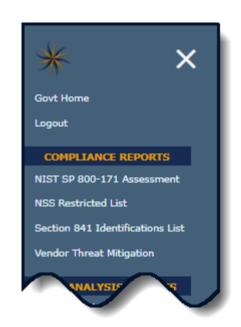
^{*} report additional (unlisted) DBAs/affiliates to osd.pentagon.ousd-a-s.mbx.dod-806-report@mail.mil

Contractor Information				
CAGE:	DUMM1			
Company Name:	Dumm One Inc.			
Address:	1 Dumm Street			
City/State/Zip/Country:	Dumm, DA, 00000, USA			

Action Number	Droduct Categories		Applicable DoD Components	
18-002-001	Backup; disaster recovery; file synchronization and sharing solutions	DumDum True Image	ALL	
18-002-001	Backup; disaster recovery; file synchronization and sharing solutions	DumDum Disk Director	ALL	
18-002-001	Backup; disaster recovery; file synchronization and sharing solutions	DumDum Migrate Easy	ALL	

Section 841 Identifications List & Vendor Threat Mitigation





Section 841 Identifications List

Provides SPRS government users and up-to-date list of vendors that have active identifications under FY15 NDAA Sec 841.

VTM

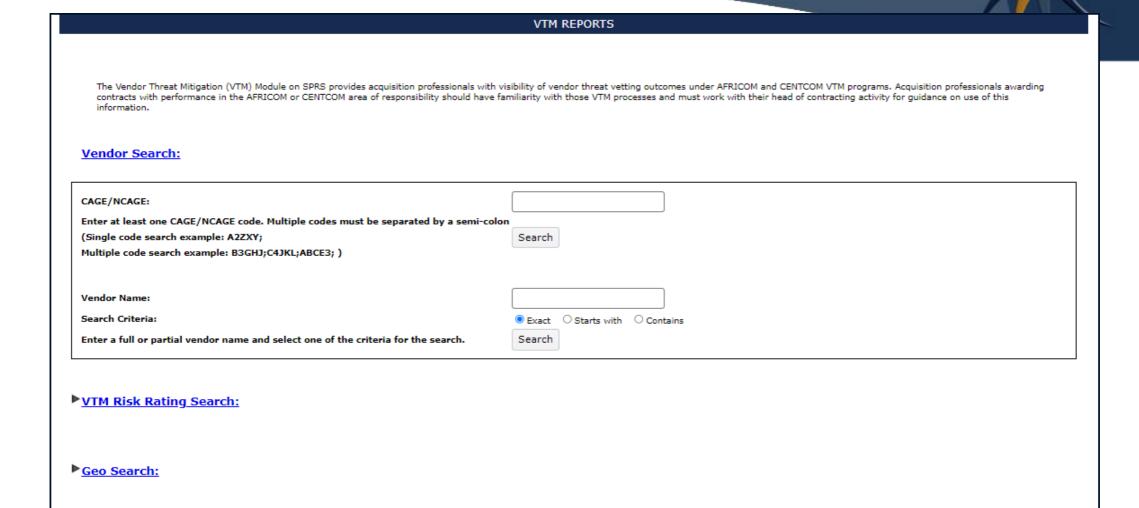
The process to assess and mitigate risks posed by vendors supporting DoD operations outside the United States. Previously referred to as "Vendor Vetting", VTM leverages all-source information and combatant commander guidance to identify vendors supporting the adversary and authorizes heads of contracting activity to restrict, terminate, or void award to them.

Section 841 Identifications List





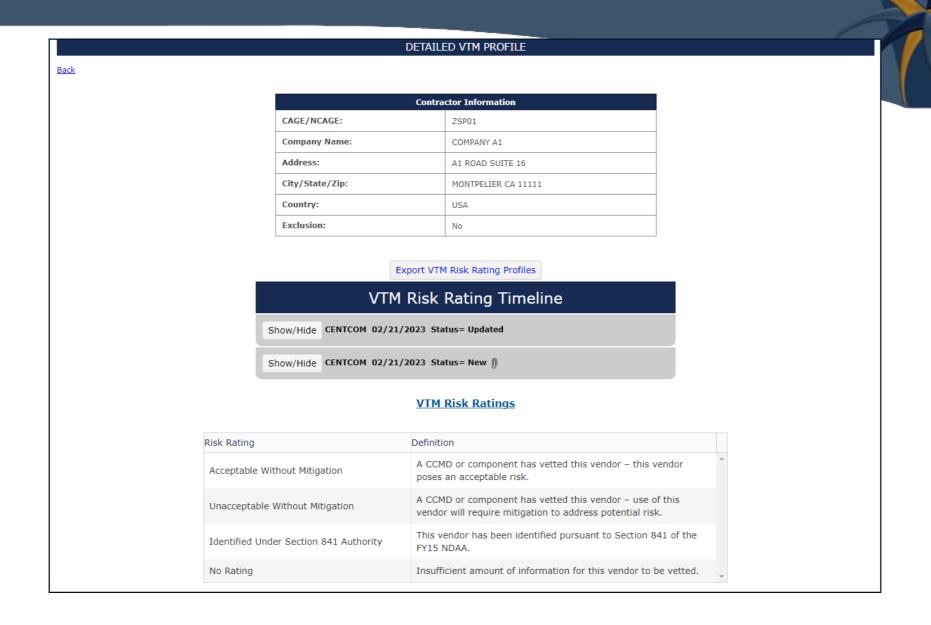
Vendor Threat Mitigation (VTM)



Vendor Threat Mitigation (VTM) Search Results



VTM Detailed Profile Overview





Supplier Risk





DETAILED SUPPLIER RISK REPORT

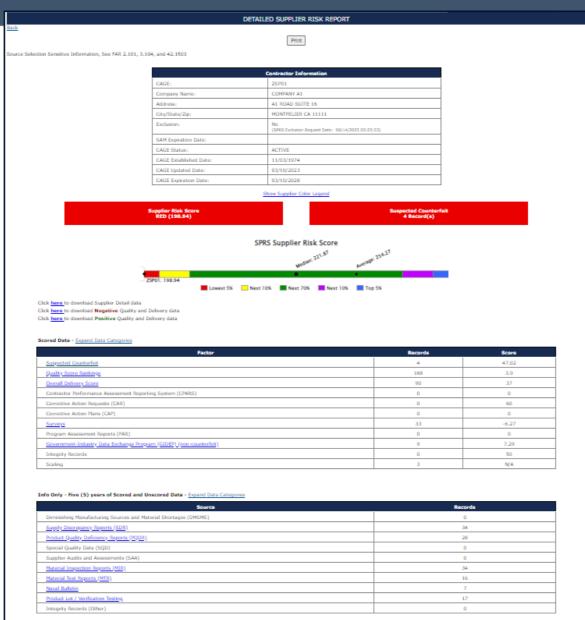
Print

ce	Selection	Sensitive	Information,	See	FAR	2.101.	3.104.	and	42.1503

Overview: The Supplier Risk module provides company information and an overall assessment of supplier performance, regardless of Supply Code or business sector.

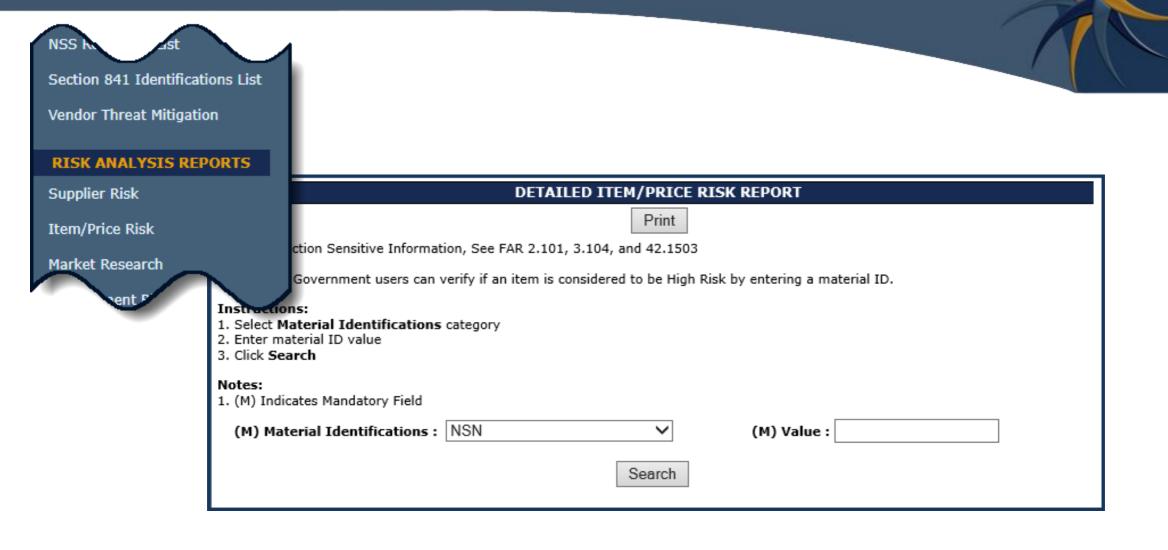
CAGE: Search by CAGE OR Search by UEI UEI:

Supplier Risk Detailed Report

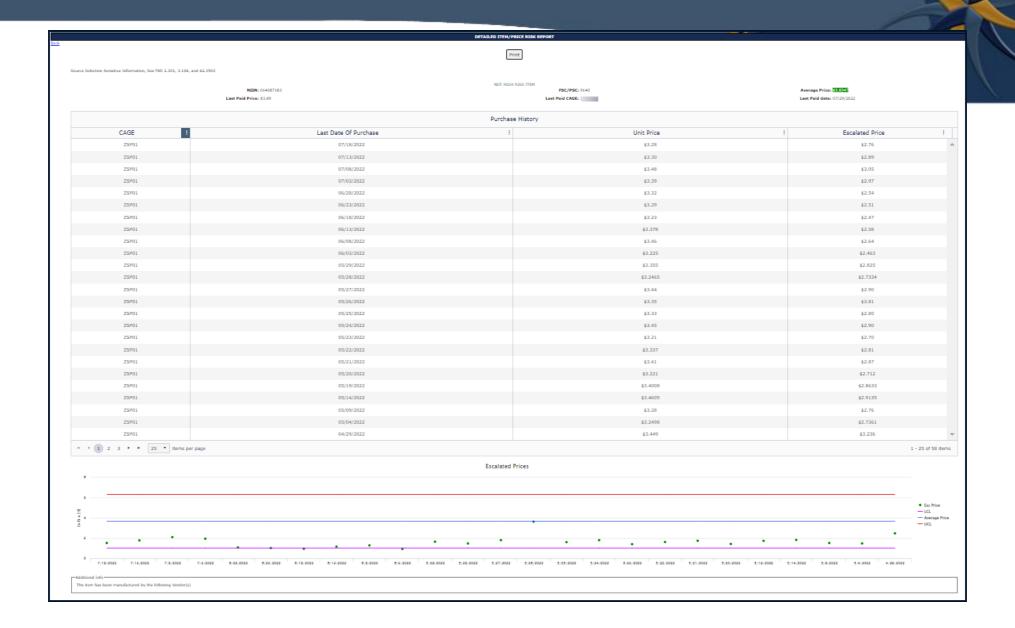




Item/Price Risk



Detailed Item/Price Risk Report



Detailed Item/Price Risk Report High Risk Example



		Purchase History	
CAGE :	Last Date Of Purchase :	Unit Price †	Escalated Price
ZSP01	02/08/2022	\$0.20	\$0.20
ZSP01	04/29/2022	\$0.21	\$0.21
ZSP01	01/28/2022	\$0.212	\$0.216
ZSP03	07/21/2022	\$0.212	\$0.214
ZSP02	07/21/2022	\$0.212	\$0.214
ZSP01	01/25/2022	\$0.213	\$0.217
ZSP01	01/19/2022	\$0.214	\$0.218
ZSP01	02/13/2022	\$0.22	\$0.22
ZSP01	04/14/2022	\$0.221	\$0.225
ZSP02	07/06/2022	\$0.2212	\$0.2235
ZSP03	07/06/2022	\$0.2212	\$0.2235
ZSP01	06/03/2022	\$0.225	\$0.227
ZSP02	08/25/2022	\$0.2252	\$0.2283
ZSP03	08/25/2022	\$0.2252	\$0.2283
ZSP01	06/18/2022	\$0.23	\$0.23
ZSP02	09/09/2022	\$0.232	\$0.234
	09/09/2022	(0.222	\$0.234
			\$0.24

Market Research





Market Research Report

MARKET RESEARCH REPORT

Print

Source Selection Sensitive Information, See FAR 2.101, 3.104, and 42.1503

NOT HIGH RISK ITEM

 NIIN: 014087211
 FSC/PSC: 9140
 Average Price: \$3.4207

 Last Paid Price: \$4.48
 Last Paid CAGE:
 Last Paid date: 06/19/2022

-Purchase History-

Show 25 🕶	entries			
CAGE _♦ Code	Date of Purchase	Unit 🛊 Price	Average 🛊 Price †	Average Price Comparison †
	06/19/2022	\$4.476	\$4.4786	WITHIN RANGE
ZSP01	05/21/2022	\$3.20	\$4.4117	LOW
ZSP01	05/21/2022	\$3.21	\$4.4117	LOW
ZSP01	05/21/2022	\$3.212	\$4.4117	LOW
ZSP01	05/21/2022	\$3.213	\$4.4117	LOW
	05/21/2022	\$3.214		LOW



(†) at time of purchase

Purchase History



ow 10 🕶 e	ntries	Search:			
CAGE •	Company _¢ Name	Exclusion*	FSC/PSC Delivery	FSC/PSC Quality	Supplie Risk Score
ZSP01	COMPANY A1	NO	*	*	177.70
		NO	*	*	222.49
		NO	*	*	222.44
		NO	*	*	222.29

Additional Info

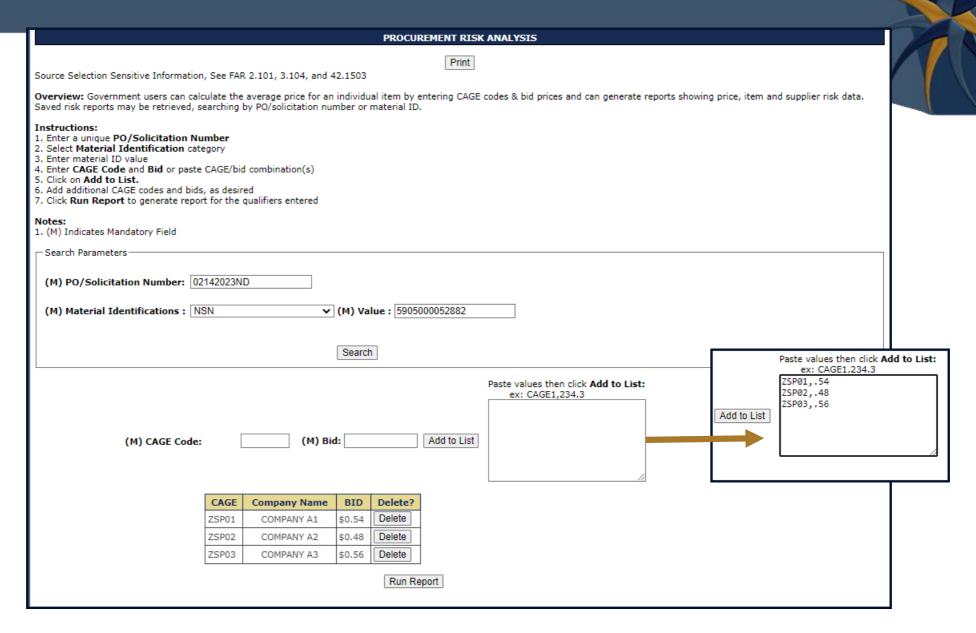
The item has been manufactured by the following Vendor(s)

Procurement Risk Analysis



PROCUREMENT RISK ANALYSIS Print Source Selection Sensitive Information, See FAR 2.101, 3.104, and 42.1503 Overview: Government users can calculate the average price for an individual item by entering CAGE codes & bid prices and can generate reports showing price, item and supplier risk data. Saved risk reports may be retrieved, searching by PO/solicitation number or material ID. Instructions: 1. Enter a unique PO/Solicitation Number Select Material Identification category 3. Enter material ID value 4. Enter CAGE Code and Bid or paste CAGE/bid combination(s) Click on Add to List. 6. Add additional CAGE codes and bids, as desired 7. Click Run Report to generate report for the qualifiers entered 1. (M) Indicates Mandatory Field Search Parameters (M) PO/Solicitation Number: (M) Material Identifications : NSN ✓ (M) Value: Search Paste values then click Add to List: ex: CAGE1,234,3 (M) Bid: Add to List (M) CAGE Code: Run Report

Procurement Risk Analysis Report Requests



Procurement Risk Analysis Report



SUMMARY RISK ANALYSIS REPORT

Back

Print

Source Selection Sensitive Information, See FAR 2.101, 3.104, and 42.1503

• HIGH RISK ITEM

PO/Solicitation Number: 02142023ND Save Solicitation

NIIN: 000052882

FSC/PSC: 5905

Average Price: \$0.3508

Last Paid Price: \$0.32

Last Paid CAGE: ZSP02

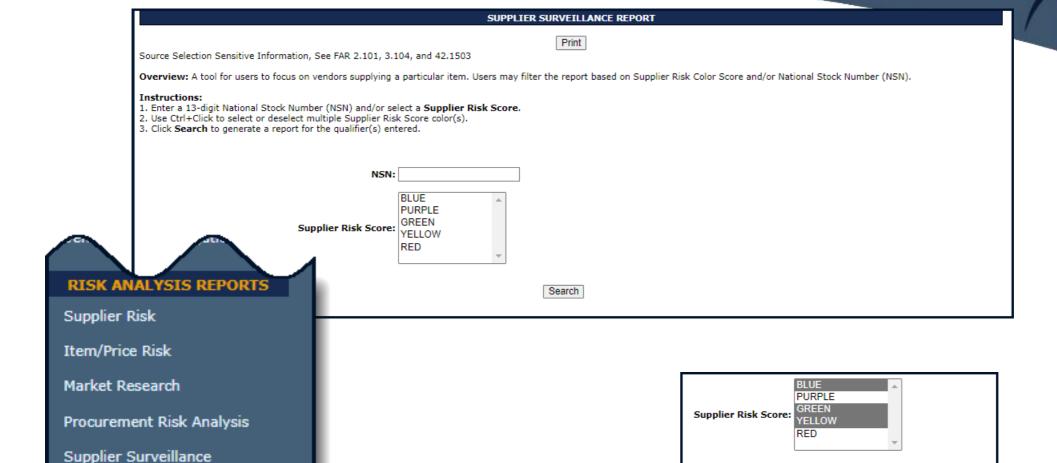
Last Paid date: 10/04/2022

Show Quality and Supplier Color Legend

CAGE	Company Name	Exclusion	FSC/PSC Delivery	FSC/PSC Quality	Supplier Risk Score	Bid	Average Price Comparison	Other Information
ZSP01	COMPANY A1	NO	*	*	<u>176.7</u>	\$0.54	HIGH	
<u>ZSP02</u>	COMPANY A2	NO	*	*	<u>*</u>	\$0.48	WITHIN RANGE	
ZSP03	COMPANY A3	NO	*	*	*_	\$0.56	HIGH	
View All						Detailed Price	Risk	

(*) No Record

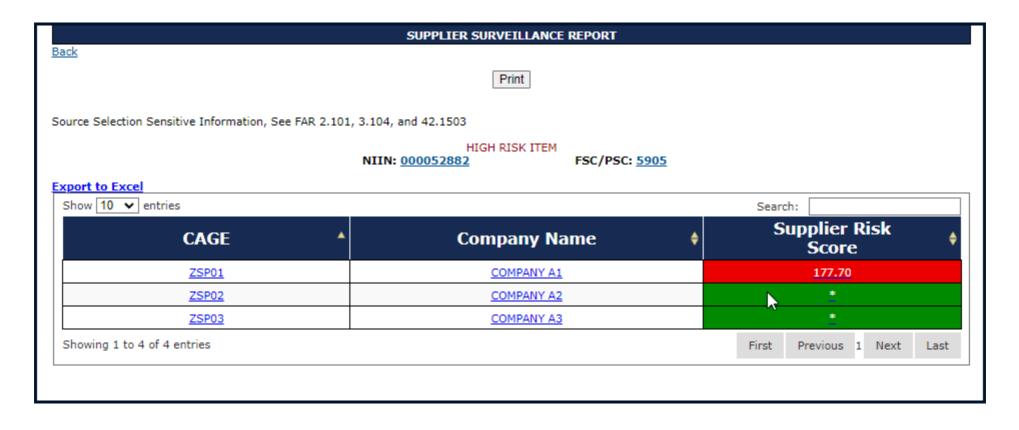
Supplier Surveillance Report Requests



Search

Supplier Surveillance Report







Summary Report



RNMENT SUMMARY QUALIFIER REPORT	
lick Add Supply Code button, or Enter multiple Supply Codes separated by a colon ':'.	Proc. Analy Supplier Surveillance
I: Add UEI (single UEI Only)	PERFORMANCE REPORTS Summary Report
e: Add CAGE Code (multiple CAGE Codes e.g. ##################################	Solicitation Inquiry
	Edit Existing Solicitation
): Add Supply Code (multiple FSC/PSC Supply Codes e.g. ##################################	S-ligitation History
d a c	des/UEI and/or one or more Supply Codes. a colon ':'. Up to five CAGEs may be added at a time. Total added is unlimited. click Add Supply Code button, or Enter multiple Supply Codes separated by a colon ':'. move button. alifiers entered. EI:

Summary Report Detail



GOVERNMENT SUMMARY REPORT

Print

Source Selection Sensitive Information, See FAR 2.101, 3.104, and 42.1503

ı	CAGE CODE	Company Name	Company Address	Replace Code(if any)
	ZSP01	COMPANY A1	A1 ROAD A1 CITY AA 11111	

QUALITY COLOR LEGEND					
Blue:	Top 5%				
Purple:	Next 10%				
Green:	Next 70%				
Yellow:	Next 10%				
Red:	Lowest 5%				

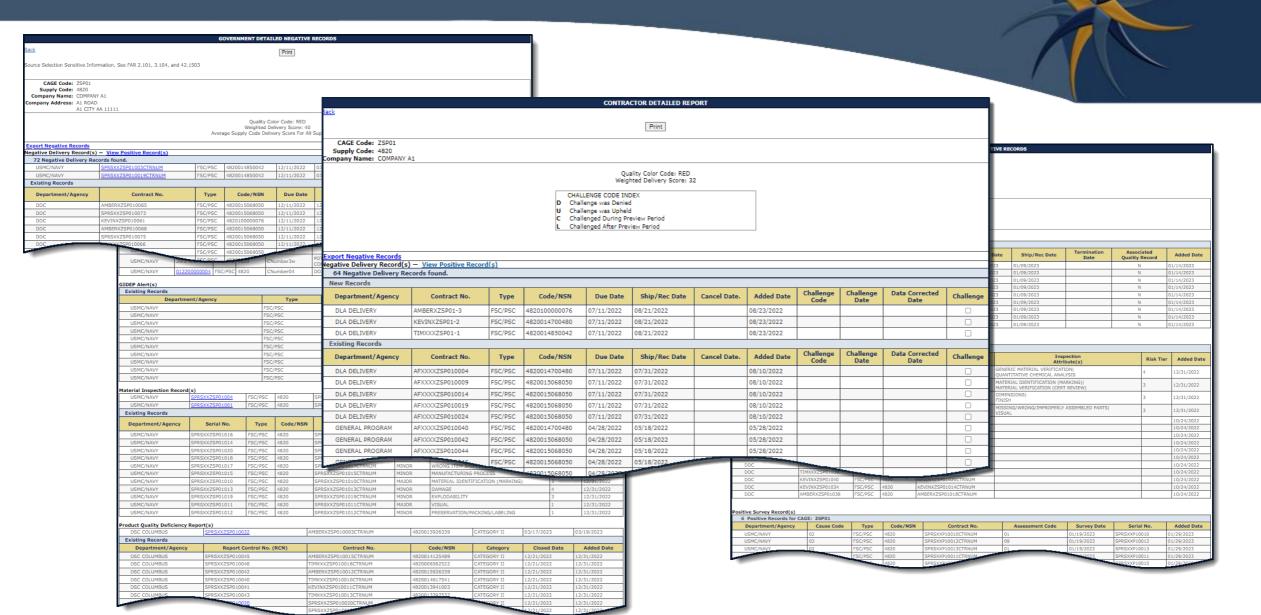
CAGE CODE	Overall Delivery Score
ZSP01	31

NOTE: Click on a Supply Code to view Detailed Report of negative data.

Current Classifications:

(CAGE Code	Supply Code	Weighted Delivery Score	Weighted Quality Performance	Classification Date
	ZSP01	<u>4820</u>	32 (64 Records)	Color RED (170 Records)	01/11/2023
	ZSP01	<u>AJ94</u>	24 (3 Records)	Color GREEN (7 Records)	01/11/2023

Detailed Report (Summary Report FSC/PSC)



Solicitation Inquiry

Notes: (M) Indicates Mandatory Field.

(M) PO/Solicitation Number:

(M) Supply Type:

(M) Supply Code: (M) CAGE Code:

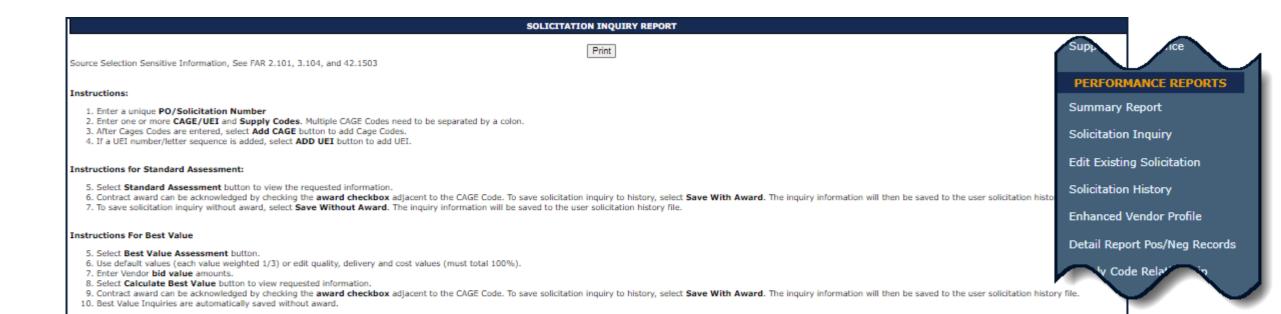
UEI:

● FSC/PSC ○ NAICS

(multiple CAGE Code e.g. ############)

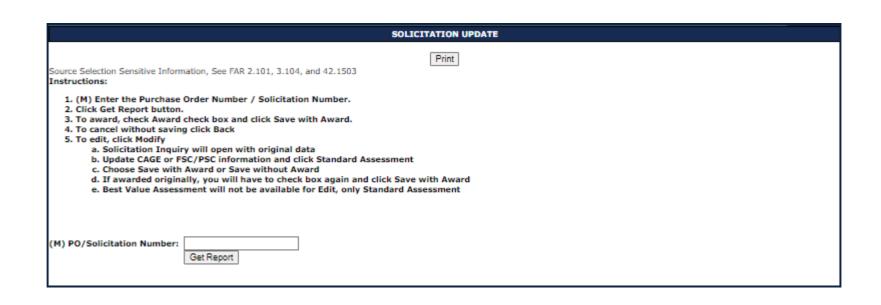
Standard Assessment | Best Value Assessment

Add UEI



Edit Existing Solicitation







Solicitation History





SOLICITATION HISTORY REPORT
Source Selection Sensitive Information, See FAR 2.101, 3.104, and 42.1503 Instructions:
1. Enter the Purchase Order Number / Solicitation Number. 2. Or Enter the CAGE/UEI. 3. Or Enter the Purchase Order Number / Solicitation Number and CAGE/UEI. 4. Click Get Report button.
PO/Solicitation Number : CAGE : UEI : Get Report

Enhanced Vendor Profile



PERFORMANCE REPORTS

Summary Report

Solicitation Inquiry

Edit Existing Solicitation

Solicitation History

Enhanced Vendor Profile

Detail Report Pos/Neg Recor

ly Code Relati

ENHANCED VENDOR PROFILE

INFORMATION ONLY - SPRS Enhanced Vendor Profile (EVP) dashboard is for informational purposes only; not designed for Source Selection

Please enter a CAGE or Company Name

CAGE Code:

Company Name:

Year Type: Fiscal Year Calendar Year

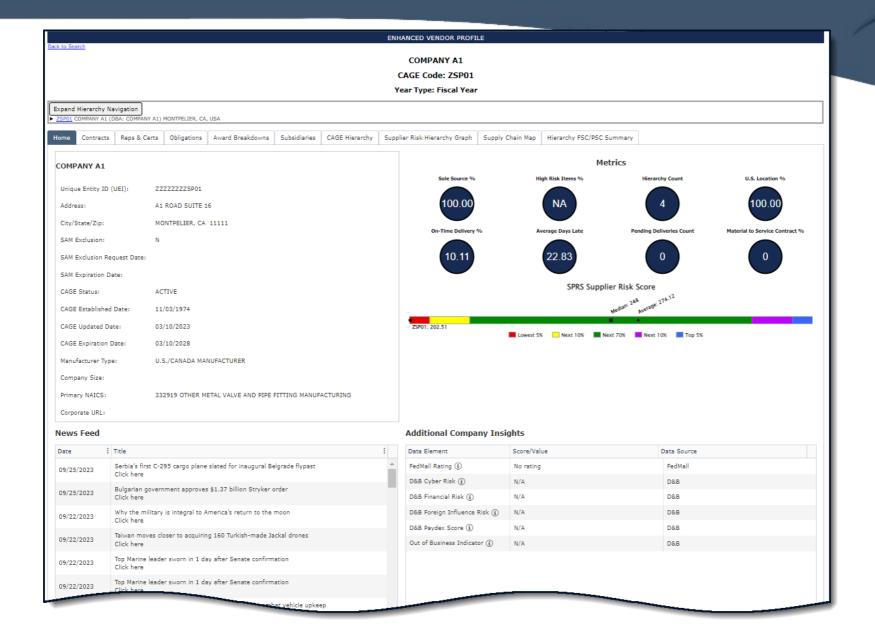
Data displayed in this report is three years from todays date in either fiscal or calendar year as chosen.

Search

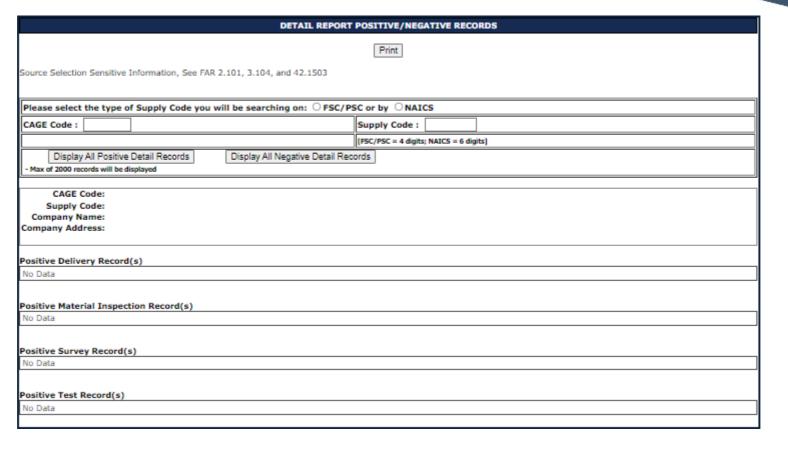
Recommended browsers for best application performance: Google Chrome, Mozilla Firefox or Microsoft Edge.

If Internet Explorer is used, some functionality and performance of the application may be impacted.

Enhanced Vendor Profile (EVP) Home Page

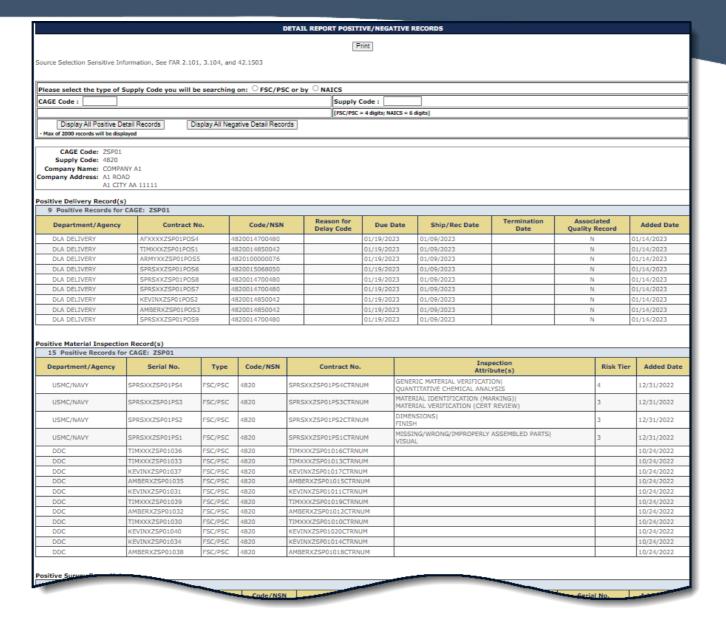


Detail Report Pos/Neg Records






Detail Report Positive Records Example





Detail Report Negative Records Example



Supply Code Relationship



SUPPLY CODE RELATIONSHIP REPORT	
Print	
Purpose: This report is an administrative helper tool to enable the user to verify the current data integrity relationships between FSC/PSC to NAICS and NAICS to FSC/PSC supply codes. You can use the report to search for specific supply codes, or by selecting the 'Display All Relationships' button see the entire matrix. This data and its relationships are updated whenever new codes are added. Help: Relating Supply Codes to Performance Scores. General Search Instructions: Select one of the following radio buttons in order to search or to sort by either FSC/PSC or NAICS Supply Code: Search/Sort by: OFSC/PSC or by ONAICS	Supplie nance PERFORMANCE REPORTS Summary Report
Search For Individual Supply Codes Instructions: Enter values, and then select 'Search' to produce a Supply Code Relationship Report. [FSC/PSC = 4 digits; NAICS = 6 digits]	Edit Existing Solicitation Solicitation History
Display All Relationship Instructions: Selecting this link will provide a complete listing of all FSC/PSC to NAICS code relationships and their descriptions sorted by the Supply Code selected in the 'Search/Sort' radio buttons, and then sub-sorted by the other code. Display All Relationships	Enhanced Vendor Profile Detail Report Pos/Neg Records Supply Code Relationship
	ADMIN REF

Supply Code Relationship

FSC/PSC to NAICS example

SUPPLY CODE RELATIONSHIP REPORT Print Purpose: This report is an administrative helper tool to enable the user to verify the current data integrity relationships between FSC/PSC to NAICS and NAICS to FSC/PSC supply codes. You can use the report to search for specific supply codes, or by selecting the 'Display All Relationships' button see the entire matrix. This data and its relationships are updated whenever new codes are added. Help: Relating Supply Codes to Performance Scores. General Search Instructions: Select one of the following radio buttons in order to search or to sort by either FSC/PSC or NAICS Supply Code: Search/Sort by: ● FSC/PSC or by ○ NAICS Search For Individual Supply Codes Instructions: Enter values, and then select 'Search' to produce a Supply Code Relationship Report. Search [FSC/PSC = 4 digits; NAICS = 6 digits] Display All Relationship Instructions: Selecting this link will provide a complete listing of all FSC/PSC to NAICS code relationships and their descriptions sorted by the Supply Code selected in the 'Search/Sort' radio buttons, and then sub-sorted by the other code. Display All Relationships Click here to download data in spreadsheet Search Type Search Code Result Description Result Type Result Code Result Description FSC/PSC 4820 332911 VALVES NONPOWERED NAICS INDUSTRIAL VALVE MANUFACTURING FSC/PSC 4820 VALVES NONPOWERED FLUID POWER VALVE AND HOSE FITTING MANUFACTURING NAICS 332912 FSC/PSC 4820 NAICS 332919 VALVES NONPOWERED OTHER METAL VALVE AND PIPE FITTING MANUFACTURING MOTOR VEHICLE GASOLINE ENGINE AND ENGINE PARTS 4820 336310 FSC/PSC VALVES NONPOWERED

MANUFACTURING

Supply Code Relationship

FSC/PSC to NAICS example

SUPPLY CODE RELATIONSHIP REPORT

Print

Discussion of Supply Codes and How They Relate to Performance Scores

Purpose: This report is the current data integrif codes. You can use the 'Display All Relationship

This data and its relation

Help: Relating Supply C

General Search Instruct to search or to sort by

Search/Sort by: 0



Search For Individu Enter values, and th

[FSC/PSC = 4 digits; NAIC

Display All Relations Selecting this link w relationships and th the 'Search/Sort' ra

Display All Relationsh

The term 'Supply Code' refers to a part or product reference code. This code could be either an FSC/PSC (Federal Supply Code/Product Service Code) or a NAICS (North American Industry Classification System).

FSC/PSC codes are used by government buying offices to classify and identify the products, supplies, and services that the government uses and buys.

NAICS codes identify products and services by type of industry and are used by the government to evaluate economic performance.

There is thus a relationship between FSC/PSC and NAICS codes. One FSC/PSC code might relate to one or many NAICS codes that describe the same part or product.

For example, FSC/PSC 1620 may only have a relationship to one NAICS code 336413

FSC/PSC 1620: A/C LAND GR CP

NAICS 336413: OTHER AIRCRAFT PART AND AUXILIARY EQUIPMENT MANUFACTURING

Whereas FSC/PSC 2420 has 3 related NAICS codes: 332439, 332999, 333924

FSC/PSC 2420: TRACT WHLD

NAICS 332439: OTHER METAL CONTAINER MANUFACTURING

FSC/PSC 2420: TRACT WHLD

NAICS 332999: ALL OTHER MISCELLANEOUS FABRICATED METAL PRODUCT MANUFACTURING

FSC/PSC 2420: TRACT WHLD

NAICS 333924: INDUSTRIAL TRUCK, TRACTOR, TRAILER, AND STACKER MACHINERY MANUFACTURING

If you look at the descriptions, you'll see that they are all describing a single part or product, not 3 or 4 different parts or products.

Because part and product performance metric data is collected by SPRS from many different sources, products can potentially be referenced by both their FSC/PSC and NAICS designations.

Thus, in the reporting of contractor performance on FSC/PSC 2420, for example, SPRS must consider any reports submitted under corresponding NAICS codes of 332439, 332999, and 333924.

NOTE: The scoring, however, is not being done on 3 or 4 parts or products, but only on a single part or product.

Click here to downloa

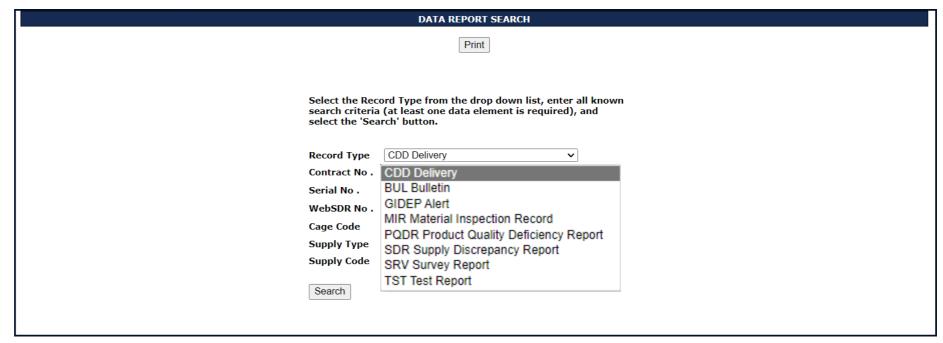
Search Type	Search Code	Result Description	Result Type	Result Code	Result Description
FSC/PSC	4820	VALVES NONPOWERED	NAICS	332911	INDUSTRIAL VALVE MANUFACTURING
FSC/PSC	4820	VALVES NONPOWERED	NAICS	332912	FLUID POWER VALVE AND HOSE FITTING MANUFACTURING
FSC/PSC	4820	VALVES NONPOWERED	NAICS	332919	OTHER METAL VALVE AND PIPE FITTING MANUFACTURING
FSC/PSC	4820	VALVES NONPOWERED	NAICS	1336310	MOTOR VEHICLE GASOLINE ENGINE AND ENGINE PARTS MANUFACTURING



Data Report Search







Data Report Search



	DATA REPORT SEARCH
	Print
Select the Reco search criteria select the 'Sea	ord Type from the drop down list, enter all known (at least one data element is required), and rch' button.
Record Type	CDD Delivery 🗸
Contract No .	
Serial No .	
WebSDR No .	
Cage Code	
Supply Type	○ FSC/PSC or by ○ NAICS
Supply Code	
Search	

Data Report Search

TIMXXXZSP010063 SERIALNUMBER

DATA REPORT SEARCH Print Select the Record Type from the drop down list, enter all known search criteria (at least one data element is required), and select the 'Search' button. CDD Delivery Record Type Contract No Serial No . WebSDR No . Cage Code Supply Type ○ FSC/PSC or by ○ NAICS **Supply Code** Search Search Result Records Listing — Number of records returned from search: 73 Department/Agency Serial No. WebSDR No. CAGE Code Code/NSN Added Date Contract No. SERIALNUMBER 4820015068050 11/03/2022 AMBERXZSP010062 ZSP01 DDC 4820015068050 11/03/2022 AMBERXZSP010065 SERIALNUMBER ZSP01 AMBERXZSP010068 SERIALNUMBER ZSP01 4820015068050 11/03/2022 4820015068050 11/03/2022 AMBERXZSP010071 SERIALNUMBER ZSP01 ZSP01 4820100000076 11/03/2022 KEVINXZSP010061 SERIALNUMBER <u>DDC</u> ZSP01 4820015068050 11/03/2022 KEVINXZSP010064 SERIALNUMBER DDC KEVINXZSP010067 SERIALNUMBER ZSP01 4820015068050 11/03/2022 DDC KEVINXZSP010070 SERIALNUMBER ZSP01 4820015068050 11/03/2022 DDC SPRSXXZSP010072 SERIALNUMBER ZSP01 4820015068050 11/03/2022 **DDC** SPRSXXZSP010073 SERIALNUMBER ZSP01 4820015068050 11/03/2022 4820015068050 11/03/2022 SPRSXXZSP010074 SERIALNUMBER ZSP01 SPRSXXZSP010075 SERIALNUMBER ZSP01 4820015068050 11/03/2022 ZSP01 TIMXXXZSP010060 SERIALNUMBER 4820014700480 11/03/2022

ZSP01

ZSP01

4820015068050 11/03/2022

4820015068050 11/03/2022



Feedback/Customer Support





Feedback/Customer Support



FEEDBACK/CUSTOMER SUPPORT



☑ New Feedbac	k C Refresh								
D	Date : Modified	First Name	Last Name :	Phone :	Email :	CAGE :	Categories :	Other Category	Status :
View Details - 1375	03/07/2023	SPRS ACQ USER	TRAINING	2074381690	TESTUSER@TESTING.COM		NSS Restricted List		
View Details - 1364	01/12/2023	SPRS ACQ USER	TRAINING	2074386560	TESTUSER@TESTING.COM		Summary Report		. 0
View Details - 1351	12/13/2022	SPRS ACQ USER	TRAINING	2074381690	TESTUSER@TESTING.COM		Detail Report Pos/Neg Records		. 0
View Details - 1353	08/22/2022	SPRS ACQ USER	TRAINING	2074381690	TESTUSER@TESTING.COM		Other Category	ACCESS ASSISTANCE	. 0
View Details - 1352	06/30/2022	SPRS ACQ USER	TRAINING	2074381690	TESTUSER@TESTING.COM		NIST SP 800-171 Assessment		. 0

Feedback/Customer Support





Website Menu



Website Menu



Supplier Performance Risk System (SPRS) "...is the authoritative source to retrieve supplier and product PI [performance information] assessments for the DoD [Department of Defense] acquisition community to use in identifying, assessing, and monitoring unclassified performance." (DoDI 5000.79)

SPRS supports DoD Acquisition Professionals with meeting acquisition regulatory and policy requirements by providing:

^

SPRS Contact Information

SPRS Website:

https://www.sprs.csd.disa.mil

NSLC Help Desk (Mon-Fri 6:30am- 6:00pm ET):

(207) 438-1690

DSN 684-1690

NSLC Help Desk Email:

sprs-helpdesk@us.navy.mil

Thank you

for participating in SPRS Overview Training